Figure and Table

Fig.1

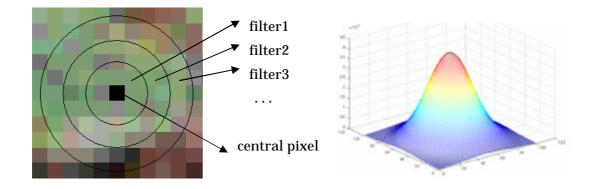


Fig.2

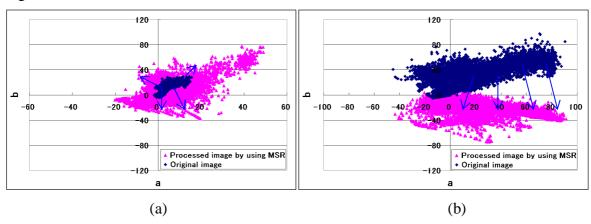


Fig.3



(c)

Fig.4



(a)

(b)

(c)

Fig.5



(a)

(b)

(c)

Fig.6



(a)

(b)

(c)

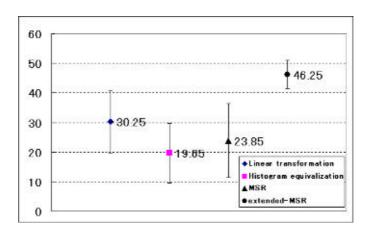



Fig.8

Table.1







			MSR	Extended-MSR
	Linear	Histogram	processing	processing
	transformation	equivalization	method	method
Linear				
transformation	0	10.6	6.4	16
Histogram				
equivalization		0	4.2	26.6
MSR processing				
method			0	22.4
Extended-MSR				
processing				0
method				

Fig.7